

Cree® PLCC4 SMD LED CLA2A-WKW



SMD LEDs is packaged in the industry standard package. These LEDs have high reliability performance and are designed to work under a wide range of environmental conditions. This high reliability feature makes them ideally suited to be used under illumination application conditions.

Its wide viewing angle makes these LEDs ideally suited for channel letter, or general backlighting and illumination applications. The flat top emitting surface makes it easy for these LEDs to mate with light pipes.

FEATURES

- Size (mm):3.2 x 2.8
- Color Temperatures(K): Cool White : Min . (4600) / Typical (5500)
- Luminous Intensity (mcd) CLA2A-WKW: (2240 - 5600)
- Viewing angle: 120 degree
- Lead-Free
- RoHS Compliant

APPLICATIONS

- Light Strip
- Channel Letter



ABSOLUTE MAXIMUM RATINGS ($T_A = 25^{\circ}C$)

Items	Symbol	Absolute Maximum Rating	Unit
Forward Current	I _F	2 x 25	mA
Peak Forward Current Note1	I _{FP}	2 x 100	mA
Reverse Voltage	V _R	5	V
Power Dissipation	P _D	2 x 100	mW
Operation Temperature	T _{opr}	-40 ~ +100	°C
Storage Temperature	T _{stg}	-40 ~ +100	°C
Junction Temperature	Τ,	110	°C
Junction/Ambient	R _{THJA}	400	°C/W
Junction/Solder Point	R _{THJS}	280	°C/W

Note: Pulse width ≤ 0.1 msec, duty $\leq 1/10$.

TYPICAL ELECTRICAL & OPTICAL CHARACTERISTICS (T_A = 25^{\circ}C)

Characteristics	Symbol	Condition	Unit	Minimum	Typical	Maximum
Forward Voltage	V _F	$I_F = 20 \text{ mA}$	V		3.2	4.0
Reverse Current	I _R	$V_{R} = 5 V$	μΑ			10
Luminous Flux	Φ _v	$I_{F} = 2 \times 20 \text{ mA}$	mlm		9500	
Luminous Intensity	I_v	$I_{F} = 2 \times 20 \text{ mA}$	mcd	2240	3800	
Chromaticity	x	$I_{F} = 2 \times 20 \text{ mA}$			0.3100	
Coordinates	У	$I_{F} = 2 \times 20 \text{ mA}$			0.3200	
50% Power Angle	201/2	$I_{F} = 2 \times 20 \text{ mA}$	deg		120	



INTENSITY BIN LIMIT ($I_F = 2 \times 20$ mA)

Cool White

Bin Code	Min. (mcd)	Max. (mcd)
Xb	2240	2800
Ya	2800	3550
Yb	3550	4500
Z0	4500	5600

Tolerance of measurement of luminous intensity is $\pm 10\%$.

VF BIN LIMIT ($I_F = 2 \times 20 \text{ mA}$)

Cool White					
Bin Code	Min. (V)	Max. (V)			
27	2.8	3.0			
28	3.0	3.2			
29	3.2	3.4			
2a	3.4	3.6			
2b	3.6	3.8			
2c	3.8	4.0			

Tolerance of measurement of VF is ± 0.05 V.



COLOR BIN LIMIT ($I_F = 2 \times 20 \text{ mA}$)

Cool White

Bin Code	Sub- bin	×	У
	Wa	0.2545	0.2480
		0.2633	0.2410
		0.2545	0.2245
		0.2450	0.2480 0.2410
		0.2633	0.2410
	Wb	0.2720	0.2340
	VVD	0.2640	0.2200
W1		0.2545	0.2245
VVI		0.2545	0.2480
	Wc	0.2640	0.2670
	VVC	0.2720	0.2575
		0.2633	0.2410
		0.2633	0.2410
	Wd	0.2720	0.2575
		0.2800	0.2480
		0.2720	0.2340
		0.2640	0.2670
	14/0	0.2735	0.2860
	We	0.2808	0.2740
		0.2720	0.2575
		0.2720	0.2575
	\\/F	0.2808	0.2740
	Wf	0.2880	0.2620
W2		0.2800	0.2480
		0.2735	0.2860
	Wg	0.2830	0.3050
		0.2895	0.2905
		0.2808	0.2740
		0.2808	0.2740
	Wb	0.2895	0.2905
	Wh	0.2960	0.2760
		0.2880	0.2620

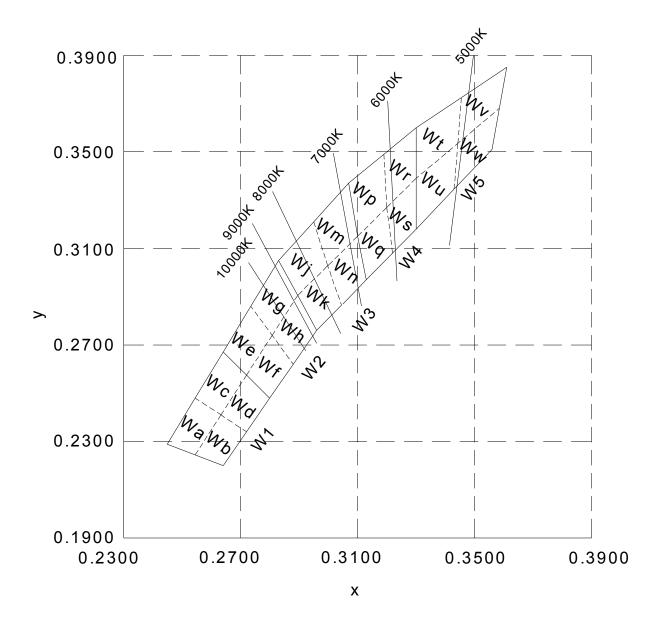
Bin Code	Sub- bin	×	у		
	\A/:	0.2830	0.3050		
		0.2950	0.3210		
	Wj	0.2998	0.3028		
		0.2895	0.2905		
		0.2895	0.2905		
	Wk	0.2998	0.3028		
	VVK	0.3045	0.2865		
W3		0.2960	0.2760		
005		0.2950	0.3210		
	Wm	0.3070	0.3370		
	VVIII	0.3100	0.3150		
		0.2998	0.3028		
		0.2998	0.3028		
	Wn	0.3100	0.3150		
	VVII	0.3130	0.2970		
		0.3045	0.2865		
	Wp	0.3070	0.3370		
		0.3185	0.3485		
		0.3200	0.3270		
		0.3100 0.3150	0.3150		
		0.3100	0.3150		
	Wq	0.3200	0.3270		
	vvq	0.3215	0.3075		
W4		0.3130	0.2970		
VV-+		0.3185	0.3485		
	Wr	0.3300	0.3600		
	vvi	0.2998 0.3028 0.3100 0.3150 0.3130 0.2970 0.3045 0.2865 0.3070 0.3370 0.3185 0.3455 0.3200 0.3270 0.3100 0.3150 0.3100 0.3150 0.3200 0.3270 0.3100 0.3150 0.3200 0.3270 0.3215 0.3075 0.3130 0.2970 0.3185 0.3485 0.3200 0.3270 0.3185 0.3485 0.3300 0.3600 0.3185 0.3485 0.3300 0.3390 0.3200 0.3270 0.3200 0.3270 0.3200 0.3270 0.3300 0.3390 0.3300 0.3390 0.3300 0.3390 0.3300 0.3180			
		0.3200	0.3270		
		0.3200	0.3270		
	Ws	0.3300	0.3390		
	113	0.3300	0.3180		
		0.3215	0.3075		

Bin Code	Sub- bin	x	У
	Wt	0.3300	0.3600
		0.3455	0.3725
	VVL	0.3443	0.3535
		0.3300	0.3390
	Wu	0.3300	0.3390
		0.3443	0.3535
		0.3430	0.3345
W5		0.3300	0.3600 0.3725 0.3535 0.3390 0.3390 0.3535
VV J	Wv	0.3455	0.3725
		0.3610	0.3850
	***	0.3585	0.3680
		0.3443	0.3535
	Ww	0.3443	0.3535
		0.3585	0.3680
	v v vv	0.3560	0.3510
		0.3430	0.3345

Tolerance of measurement of the color coordinates is ± 0.01 .



CIE CHROMATICITY DIAGRAM





ORDER CODE TABLE*

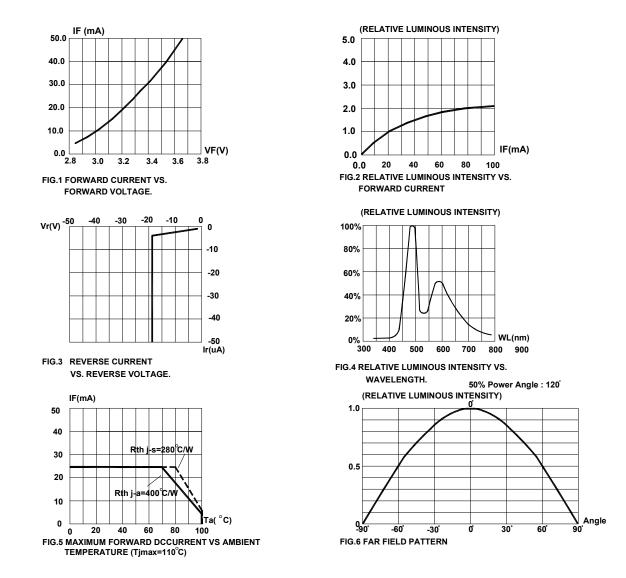
Color	Kit Number	Viewing Angle	Luminous Intensity (mcd)		Color Bin Code
			Min.	Max.	
Cool White	CLA2A-WKW-CXbZ0153	120	2240	5600	W1,W2,W3,W4,W5
Cool White	CLA2A-WKW-CYaZ0343	120	2800	5600	W3,W4
Cool White	CLA2A-WKW-CYaZ0453	120	2800	5600	W4,W5
Cool White	CLA2A-WKW-CYbZ0343	120	3550	5600	W3,W4
Cool White	CLA2A-WKW-CYbZ0453	120	3550	5600	W4,W5

Notes:

- 1. The above kit numbers represent order codes that include multiple intensity-bin and color-bin codes. Only one intensity-bin code and one color-bin code will be shipped on each bulk. Single intensity-bin code and single color-bin codes will not be orderable.
- 2. Please refer to the "Cree LED Lamp Reliability Test Standards" document for reliability test conditions.
- 3. Please refer to the "Cree LED Lamp Soldering & Handling" document for information about how to use this LED product safely.



GRAPHS

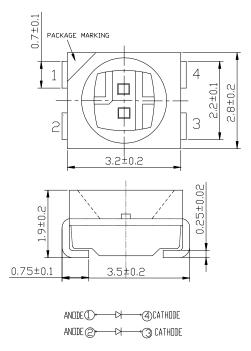


The above data are collected from statistical figures that do not necessarily correspond to the actual parameters of each single LED. Hence, these data will be changed without further notice.



MECHANICAL DIMENSIONS

All dimensions are in mm.



NOTES

RoHS Compliance

The levels of environmentally sensitive, persistent biologically toxic (PBT), persistent organic pollutants (POP), or otherwise restricted materials in this product are below the maximum concentration values (also referred to as the threshold limits) permitted for such substances, or are used in an exempted application, in accordance with EU Directive 2002/95/ EC on the restriction of the use of certain hazardous substances in electrical and electronic equipment (RoHS), as amended through April 21, 2006.

Vision Advisory Claim

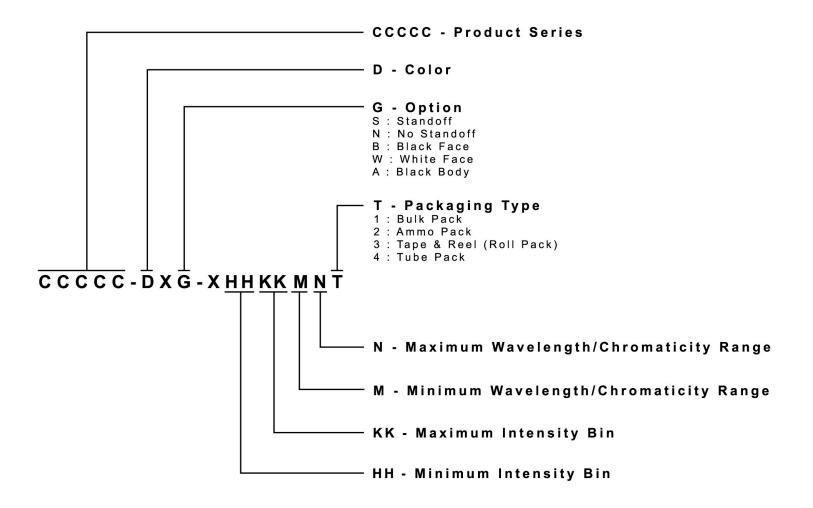
Users should be cautioned not to stare at the light of this LED product. The bright light can damage the eye.



KIT NUMBER SYSTEM

Cree LED lamps are tested and sorted into performance bins. A bin is specified by ranges of color, forward voltage, and brightness. Sorted LEDs are packaged for shipping in various convenient options. Please refer to the "Cree LED Lamp Packaging Standard" document for more information about shipping and packaging options.

Cree LEDs are sold by order codes in combinations of bins called kits. Order codes are configured in the following manner:





PACKAGING

- The boxes are not water resistant and they must be kept away from water and moisture.
- The LEDs are packed in cardboard boxes after packaging in normal or anti-electrostatic bags.
- Cardboard boxes will be used to protect the LEDs from mechanical shocks during transportation.
- The reel pack is applied in SMD LED.
- Max 2000 pcs per reel.

